

OPERATIONS MANAGEMENT

Sustainability and Supply Chain Management

Jay Heizer • Barry Render • Chuck Munson



OPERATIONS MANAGEMENT

Sustainability and Supply Chain Management

HEIZER

Jesse H. Jones Professor of Business Administration Texas Lutheran University

BARRY RENDER

Charles Harwood Professor of Operations Management Graduate School of Business Rollins College

CHUCK

Professor of Operations Management Carson College of Business Washington State University



Microsoft and/or its respective suppliers make no representations about the suitability of the information contained in the documents and related graphics published as part of the services for any purpose. All such documents and related graphics are provided "as is" without warranty of any kind. Microsoft and/or its respective suppliers hereby disclaim all warranties and conditions with regard to this information, including all warranties and conditions of merchantability, whether express, implied or statutory, fitness for a particular purpose, title and non-infringement. In no event shall Microsoft and/or its respective suppliers be liable for any special, indirect or consequential damages or any damages whatsoever resulting from loss of use, data or profits, whether in an action of contract, negligence or other tortious action, arising out of or in connection with the use or performance of information available from the services.

The documents and related graphics contained herein could include technical inaccuracies or typographical errors. Changes are periodically added to the information herein. Microsoft and/or its respective suppliers may make improvements and/or changes in the product(s) and/or the program(s) described herein at any time. Partial screen shots may be viewed in full within the software version specified. Microsoft® and Windows® are registered trademarks of the Microsoft Corporation in the U.S.A. and other countries. This book is not sponsored or endorsed by or affiliated with the Microsoft Corporation.

Pearson Education Limited KAO Two KAO Park Harlow CM17 9SR United Kingdom

and Associated Companies throughout the world

Visit us on the World Wide Web at: www.pearsonglobaleditions.com

© Pearson Education Limited, 2020

The rights of Jay Heizer, Barry Render, and Chuck Munson to be identified as the authors of this work have been asserted by them in accordance with the Copyright, Designs and Patents Act 1988.

Authorized adaptation from the United States edition, entitled Operations Management: Sustainability and Supply Chain Management, 13th Edition, ISBN 978-0-135-17362-6 by Jay Heizer, Barry Render, and Chuck Munson, published by Pearson Education © 2020.

All rights reserved. No part of this publication may be reproduced, stored in a retrieval system, or transmitted in any form or by any means, electronic, mechanical, photocopying, recording or otherwise, without either the prior written permission of the publisher or a license permitting restricted copying in the United Kingdom issued by the Copyright Licensing Agency Ltd, Saffron House, 6–10 Kirby Street, London EC1N 8TS.

All trademarks used herein are the property of their respective owners. The use of any trademark in this text does not vest in the author or publisher any trademark ownership rights in such trademarks, nor does the use of such trademarks imply any affiliation with or endorsement of this book by such owners. For information regarding permissions, request forms, and the appropriate contacts within the Pearson Education Global Rights and Permissions department, please visit www.pearsoned.com/permissions.

This eBook is a standalone product and may or may not include all assets that were part of the print version. It also does not provide access to other Pearson digital products like MyLab and Mastering. The publisher reserves the right to remove any material in this eBook at any time.

British Library Cataloguing-in-Publication Data

A catalogue record for this book is available from the British Library

ISBN 10: 1-292-29503-1 ISBN 13: 978-1-292-29503-9 eBook ISBN 13: 978-1-292-29510-7

eBook formatted by Integra Software Services Pvt Ltd.

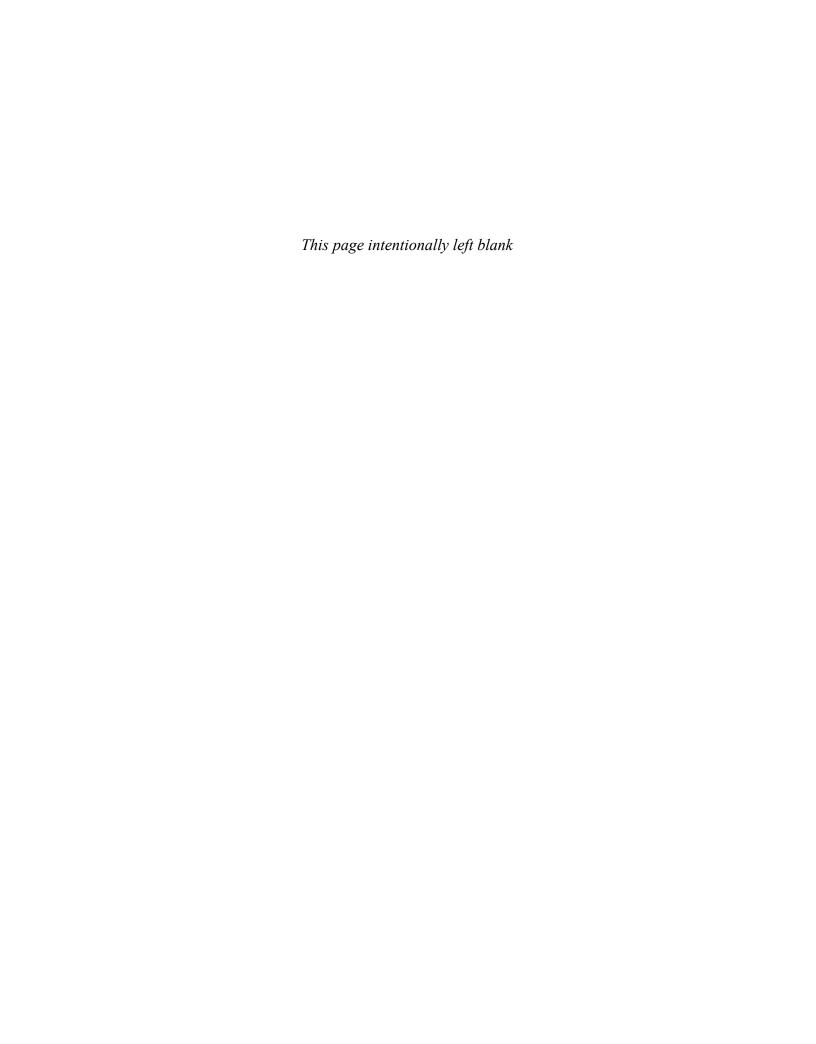
To Kay Heizer, always at my side J.H.

To Horace Dawson and David Greenberg

B.R.

To Kim, Christopher, and Mark Munson for their unwavering support, and to Bentonville High School teachers Velma Reed and Cheryl Gregory, who instilled in me the importance of detail and a love of learning

C.M.



Brief Table of Contents

PART ONE	Introduction to Operations Management 33
Chapter 1 Chapter 2 Chapter 3 Chapter 4	Operations and Productivity 33 Operations Strategy in a Global Environment 61 Project Management 91 Forecasting 137
PART TWO	Designing Operations 191
•	Design of Goods and Services 191 nent 5 Sustainability in the Supply Chain 225
Chapter 6 Suppler	Managing Quality 245 nent 6 Statistical Process Control 277
-	Process Strategies 311 nent 7 Capacity and Constraint Management 339
Chapter 9	Location Strategies 369 Layout Strategies 399 Human Resources, Job Design, and Work Measurement 439
PART THREE	Managing Operations 473
-	Supply Chain Management 473 nent 11 Supply Chain Management Analytics 503
Chapter 12	Inventory Management 519
Chapter 13	Aggregate Planning and S&OP 563
-	Material Requirements Planning (MRP) and ERP 597
-	Short-Term Scheduling 635
-	Lean Operations 673 Maintenance and Reliability 697
PART FOUR	Business Analytics Modules 715
Module A	Decision-Making Tools 715
Module B	Linear Programming 735
Module C	Transportation Models 765
Module D	Waiting-Line Models 783
Module E	Learning Curves 811
Module F	Simulation 827
Module G	Applying Analytics to Big Data in Operations Management 845
APPENDIXES	
Appendix I	Normal Curve Areas A2
Appendix II	Using Excel OM and POM for Windows A4

Appendix III Solutions to Even-Numbered Problems A8

6 BRIEF TABLE OF CONTENTS

ONLINE TUTORIALS (located at MyLab Operations Management)

- 1. Statistical Tools for Managers T1-1
- 2. Acceptance Sampling T2-1
- 3. The Simplex Method of Linear Programming T3-1
- 4. The MODI and VAM Methods of Solving Transportation Problems T4-1
- 5. Vehicle Routing and Scheduling T5-1

Table of Contents

19

26

Preface

About the Authors

PART ONE Introduction to Operations Management			33
Chapter 1 Operations and Productivity 33 GLOBAL COMPANY PROFILE: Hard Rock Cafe: Operation	s	Chapter 2 Operations Strategy in a Global Environment 61	
Management at Hard Rock Cafe 34 What Is Operations Management? 36		GLOBAL COMPANY PROFILE: Boeing: Boeing's Global Supply-Chain Strategy Yields Competitive Advantage 62	
Organizing to Produce Goods and Services 36 The Supply Chain 38 Why Study OM? 38)	A Global View of Operations and Supply Chains 64	
What Operations Managers Do 39		Cultural and Ethical Issues 67	
The Heritage of Operations Management 40		Determining Missions and Strategies 67 Mission 67	
Operations for Goods and Services 43 Growth of Services 43		Strategy 67	
Service Pay 44		Achieving Competitive Advantage Through Operations 68	
The Productivity Challenge 45		Competing on Differentiation 68	
OM in Action: Improving Productivity at Starbucks	46	Competing on Cost 70	
Productivity Measurement 46		Competing on Response 70	
Productivity Variables 47		Issues in Operations Strategy 72	
Productivity and the Service Sector 49	,	Strategy Development and Implementation 73	
OM in Action: Taco Bell Improves Productivity and Goes Green to Lower Costs 50	1	OM in Action: Amazon Updates Sears' Strategy 73	}
Current Challenges in Operations Management	50	Key Success Factors and Core Competencies 74	
Ethics, Social Responsibility, and Sustainability		Integrating OM with Other Activities 75	
Summary 52		Building and Staffing the Organization 75	
Key Terms 52		Implementing the 10 Strategic OM Decisions 76	
Ethical Dilemma 52		Strategic Planning, Core Competencies, and Outsourcing 76	
Discussion Questions 52 Using Software for Productivity Analysis 53		The Theory of Comparative Advantage 78	
Solved Problems 53		Risks of Outsourcing 78	
Problems 54		OM in Action: China Outsources Too—to Ethiopia 78	
CASE STUDY 56		Rating Outsource Providers 79	
Aldi: Changing the Landscape of Grocery Shopping	56	Global Operations Strategy Options 80	
VIDEO CASE STUDIES 56		Summary 82	
Frito-Lay: Operations Management in Manufacturing		Key Terms 82	
Hard Rock Cafe: Operations Management in Services		Ethical Dilemma 82	
Celebrity Cruises: Operations Management at Sea	58	Discussion Questions 82	
Endnotes 58		Using Software to Solve Outsourcing	
Bibliography 58		Problems 83	
Chapter 1 Rapid Review 59		Solved Problems 84	
Self Test 60		Problems 85	

CASE STUDY 86	Endnotes 134
Outsourcing: Ethiopia 86	Bibliography 134
VIDEO CASE STUDIES 87	Chapter 3 Rapid Review 135
Strategy at Regal Marine 87	Self Test 136
Hard Rock Cafe's Global Strategy 87	
Outsourcing Offshore at Darden 88	Chapter 4 Forecasting 137
Endnotes 88	GLOBAL COMPANY PROFILE: Walt Disney Parks & Resorts:
Bibliography 88	Forecasting Provides a Competitive Advantage for
Chapter 2 Rapid Review 89	Disney 138
Self Test 90	What Is Forecasting? 140
Chapter 3 Project Management 91	Forecasting Time Horizons 140 Types of Forecasts 141
GLOBAL COMPANY PROFILE: Bechtel Group: Project Management	The Strategic Importance of Forecasting 141
Provides a Competitive Advantage for Bechtel 92	Supply Chain Management 141
The Importance of Project Management 94	Human Resources 142
Project Planning 94	Capacity 142
The Project Manager 95	Seven Steps in the Forecasting System 142
Work Breakdown Structure 96	Forecasting Approaches 143
Project Scheduling 97	Overview of Qualitative Methods 143
OM in Action: Delta's Ground Crew Orchestrates	Overview of Quantitative Methods 144
a Smooth Takeoff 98	Time-Series Forecasting 144
Project Controlling 98	Decomposition of a Time Series 144
Project Management Techniques: PERT and CPM 99	OM in Action: Forecasting at Olive Garden 145
The Framework of PERT and CPM 99	Naive Approach 145
Network Diagrams and Approaches 100	Moving Averages 146
Activity-on-Node Example 101	Exponential Smoothing 148
Activity-on-Arrow Example 103	Measuring Forecast Error 149
Determining the Project Schedule 103	Exponential Smoothing with Trend Adjustment 152
Forward Pass 104	Trend Projections 156
Backward Pass 106	Seasonal Variations in Data 158
Calculating Slack Time and Identifying the Critical	Cyclical Variations in Data 163
Path(s) 107 Variability in Activity Times 109	Associative Forecasting Methods: Regression and Correlation Analysis 163
Three Time Estimates in PERT 109	Using Regression Analysis for Forecasting 163
Probability of Project Completion 111	Standard Error of the Estimate 165
Cost-Time Trade-Offs and Project Crashing 114	Correlation Coefficients for Regression Lines 166
A Critique of PERT and CPM 117	Multiple Regression Analysis 168
OM in Action: Behind the Tour de France 117	OM in Action: NYC's Potholes and Regression
Using Microsoft Project to Manage Projects 118	Analysis 169
Summary 120	Monitoring and Controlling Forecasts 170
Key Terms 121	Adaptive Smoothing 171
Ethical Dilemma 121	Focus Forecasting 171
Discussion Questions 121	Forecasting in the Service Sector 172
Using Software to Solve Project Management Problems 122	Summary 173 Key Terms 173
Solved Problems 123	Ethical Dilemma 173
Problems 126	Discussion Questions 174
VIDEO CASE STUDIES 132	Using Software in Forecasting 174
Project Management at Arnold Palmer Hospital 132	Solved Problems 176
Managing Hard Rock's Rockfest 133	Problems 178
managing hara moon or roomot 100	

Endnotes 188 Bibliography 188

CASE STUDY 185 Southwestern University: (B) 185 VIDEO CASE STUDIES 186 Forecasting Ticket Revenue for Orlando Magic Basketball Games 186 Forecasting at Hard Rock Cafe 187 PART TWO **Designing Operations** Chapter 5 **Design of Goods and Services** 191 GLOBAL COMPANY PROFILE: Regal Marine: Product Strategy Provides Competitive Advantage at Regal Marine 192 Goods and Services Selection 194 Product Strategy Options Support Competitive Advantage 195 Product Life Cycles 196 Life Cycle and Strategy 196 Product-by-Value Analysis 197 Generating New Products 197 Product Development 198 Product Development System 198 Quality Function Deployment (QFD) 198 Organizing for Product Development 201 Manufacturability and Value Engineering 202 Issues for Product Design 202 Robust Design 202 Modular Design 203 Computer-Aided Design (CAD) and Computer-Aided Manufacturing (CAM) 203 Virtual Reality Technology 204 Value Analysis 205 Sustainability and Life Cycle Assessment (LCA) 205 Product Development Continuum 205 OM in Action: Product Design at McDonald's 206 Purchasing Technology by Acquiring a Firm 207 Joint Ventures 207 Alliances 207 Defining a Product 207 Make-or-Buy Decisions 208 Group Technology 209 Documents for Production 210 Product Life-Cycle Management (PLM) 210 Service Design 211 Designing More Efficient Services 212 OM in Action: Amazon Pushes Product Design 212 Documents for Services 213 Application of Decision Trees to Product

Design 214

Summary 216

Key Terms 216

Transition to Production 215

Chapter 4 Rapid Review 189 Self Test 190 191 Ethical Dilemma 217 Discussion Questions 217 Solved Problem 217 Problems 218 CASE STUDY Product Design at McDonald's: Standardization vs. Localization 220 VIDEO CASE STUDIES 221 Product Design at Regal Marine 221 Celebrity Cruises Designs a New Ship 221 Endnotes 222 Bibliography 222 Chapter 5 Rapid Review 223 Self Test 224 **Supplement 5** Sustainability in the Supply Chain 225 Corporate Social Responsibility 226 Sustainability 226 Systems View 226 Commons 226 Triple Bottom Line 227 OM in Action: Blue Jeans and Sustainability 228 Design and Production for Sustainability 229 Product Design 229 Production Process 232 Logistics 232 End-of-Life Phase 234 Regulations and Industry Standards 234 OM in Action: Designing for End of Life 235 International Environmental Policies and Standards 235 OM in Action: Subaru's Clean, Green Set of Wheels with ISO 14001 and ISO 50001 236 Summary 237 Key Terms 237 Discussion Questions 237 Solved Problems 237 Problems 238 **VIDEO CASE STUDIES** 240 Building Sustainability at the Orlando Magic's Amway Center 240

Green Manufacturing and Sustainability at Frito-Lay 241

"Saving the Waves" at Celebrity Cruises 241	CASE STUDY 270
Endnotes 242	Southwestern University: (C) 270
Bibliography 242	VIDEO CASE STUDIES 271
Supplement 5 Rapid Review 243	The Culture of Quality at Arnold Palmer Hospital 271
Self Test 244	Quality Counts at Alaska Airlines 272
	Celebrity Cruises: A Premium Experience 273
Chapter 6 Managing Quality 245	Endnote 274
GLOBAL COMPANY PROFILE: Arnold Palmer Hospital:	Bibliography 274
Managing Quality Provides a Competitive Advantage	Chapter 6 Rapid Review 275
at Arnold Palmer Hospital 246	Self Test 276
Quality and Strategy 248	
Defining Quality 249	Supplement 6 Statistical Process Control 277
Implications of Quality 249	Statistical Process Control (SPC) 278
Malcolm Baldrige National Quality Award 250	Control Charts for Variables 279
ISO 9000 International Quality Standards 250	The Central Limit Theorem 279
Cost of Quality (COQ) 250	Setting Mean Chart Limits (x-Charts) 281
Ethics and Quality Management 251	Setting Range Chart Limits (R-Charts) 284
Total Quality Management 251	Using Mean and Range Charts 285
Continuous Improvement 252	Control Charts for Attributes 287
Six Sigma 252	OM in Action: Trying to Land a Seat with Frequent
Employee Empowerment 253	Flyer Miles 289
Benchmarking 254	Managerial Issues and Control Charts 290
Just-in-Time (JIT) 255	Process Capability 291
Taguchi Concepts 255	Process Capability Ratio (C _p) 291
OM in Action: A Hospital Benchmarks Against the	Process Capability Index (C _{pk}) 292
Ferrari Racing Team? 255	Acceptance Sampling 293
Knowledge of TQM Tools 256	Operating Characteristic Curve 294
Tools of TQM 257	Average Outgoing Quality 295 Summary 296
Check Sheets 257	Key Terms 296
Scatter Diagrams 258	Discussion Questions 296
Cause-and-Effect Diagrams 258	Using Software for SPC 297
Pareto Charts 258	Solved Problems 298
Flowcharts 259	Problems 299
Histograms 260	CASE STUDY 305
Statistical Process Control (SPC) 260	Bayfield Mud Company 305
The Role of Inspection 261	VIDEO CASE STUDIES 306
When and Where to Inspect 261	Frito-Lay's Quality-Controlled Potato Chips 306
OM in Action: Inspecting the Boeing 787 262	Farm to Fork: Quality at Darden Restaurants 307
Source Inspection 263	Endnotes 307
Service Industry Inspection 263	Bibliography 308
Inspection of Attributes Versus Variables 263	Supplement 6 Rapid Review 309
OM in Action: Safe Patients, Smart Hospitals 263	Self Test 310
TQM in Services 264	
OM in Action: Richey International's Spies 266	Chapter 7 Process Strategies 311
Summary 266	GLOBAL COMPANY PROFILE: Harley-Davidson: Repetitive
Key Terms 266	Manufacturing Works at Harley-Davidson 312
Ethical Dilemma 267	Four Process Strategies 314
Discussion Questions 267	Process Focus 314
Solved Problems 267	Repetitive Focus 315
Problems 268	Product Focus 316

Mass Customization Focus 316

OM in Action: Matching Airline Capacity to Demand 344
Service-Sector Demand and Capacity
Management 345
Bottleneck Analysis and the Theory of Constraints 345
Theory of Constraints 348
Bottleneck Management 349 Break-Even Analysis 349
Single-Product Case 350
Multiproduct Case 351
Reducing Risk with Incremental Changes 353
Applying Expected Monetary Value (EMV) to Capacity Decisions 354
Applying Investment Analysis to Strategy-Driven
Investments 355
Investment, Variable Cost, and Cash Flow 355
Net Present Value 355
Summary 357
Key Terms 358
Discussion Questions 358
Using Software for Break-Even Analysis 358
Solved Problems 359
Problems 361
VIDEO CASE STUDY 365
Capacity Planning at Arnold Palmor Hospital 265
Capacity Planning at Arnold Palmer Hospital 365
Bibliography 366
Bibliography 366 Supplement 7 Rapid Review 367
Bibliography 366
Bibliography 366 Supplement 7 Rapid Review 367
Bibliography 366 Supplement 7 Rapid Review 367 Self Test 368
Bibliography 366 Supplement 7 Rapid Review 367 Self Test 368 Chapter 8 Location Strategies 369
Bibliography 366 Supplement 7 Rapid Review 367 Self Test 368 Chapter 8 Location Strategies 369 GLOBAL COMPANY PROFILE: FedEx: Location Provides Competitive Advantage for FedEx 370 The Strategic Importance of Location 372
Bibliography 366 Supplement 7 Rapid Review 367 Self Test 368 Chapter 8 Location Strategies 369 GLOBAL COMPANY PROFILE: FedEx: Location Provides Competitive Advantage for FedEx 370
Bibliography 366 Supplement 7 Rapid Review 367 Self Test 368 Chapter 8 Location Strategies 369 GLOBAL COMPANY PROFILE: FedEx: Location Provides Competitive Advantage for FedEx 370 The Strategic Importance of Location 372
Bibliography 366 Supplement 7 Rapid Review 367 Self Test 368 Chapter 8 Location Strategies 369 GLOBAL COMPANY PROFILE: FedEx: Location Provides Competitive Advantage for FedEx 370 The Strategic Importance of Location 372 Factors That Affect Location Decisions 373
Bibliography 366 Supplement 7 Rapid Review 367 Self Test 368 Chapter 8 Location Strategies 369 GLOBAL COMPANY PROFILE: FedEx: Location Provides Competitive Advantage for FedEx 370 The Strategic Importance of Location 372 Factors That Affect Location Decisions 373 Labor Productivity 374
Bibliography 366 Supplement 7 Rapid Review 367 Self Test 368 Chapter 8 Location Strategies 369 GLOBAL COMPANY PROFILE: FedEx: Location Provides Competitive Advantage for FedEx 370 The Strategic Importance of Location 372 Factors That Affect Location Decisions 373 Labor Productivity 374 Exchange Rates and Currency Risk 374 Costs 374 OM in Action: Iowa—Home of Corn and Facebook 375
Bibliography 366 Supplement 7 Rapid Review 367 Self Test 368 Chapter 8 Location Strategies 369 GLOBAL COMPANY PROFILE: FedEx: Location Provides Competitive Advantage for FedEx 370 The Strategic Importance of Location 372 Factors That Affect Location Decisions 373 Labor Productivity 374 Exchange Rates and Currency Risk 374 Costs 374 OM in Action: Iowa—Home of Corn and Facebook 375 Political Risk, Values, and Culture 375
Bibliography 366 Supplement 7 Rapid Review 367 Self Test 368 Chapter 8 Location Strategies 369 GLOBAL COMPANY PROFILE: FedEx: Location Provides Competitive Advantage for FedEx 370 The Strategic Importance of Location 372 Factors That Affect Location Decisions 373 Labor Productivity 374 Exchange Rates and Currency Risk 374 Costs 374 OM in Action: Iowa—Home of Corn and Facebook 375 Political Risk, Values, and Culture 375 Proximity to Markets 375
Bibliography 366 Supplement 7 Rapid Review 367 Self Test 368 Chapter 8 Location Strategies 369 GLOBAL COMPANY PROFILE: FedEx: Location Provides Competitive Advantage for FedEx 370 The Strategic Importance of Location 372 Factors That Affect Location Decisions 373 Labor Productivity 374 Exchange Rates and Currency Risk 374 Costs 374 OM in Action: Iowa—Home of Corn and Facebook 375 Political Risk, Values, and Culture 375 Proximity to Markets 375 Proximity to Suppliers 376
Bibliography 366 Supplement 7 Rapid Review 367 Self Test 368 Chapter 8 Location Strategies 369 GLOBAL COMPANY PROFILE: FedEx: Location Provides Competitive Advantage for FedEx 370 The Strategic Importance of Location 372 Factors That Affect Location Decisions 373 Labor Productivity 374 Exchange Rates and Currency Risk 374 Costs 374 OM in Action: Iowa—Home of Corn and Facebook 375 Political Risk, Values, and Culture 375 Proximity to Markets 375 Proximity to Suppliers 376 Proximity to Competitors (Clustering) 376
Bibliography 366 Supplement 7 Rapid Review 367 Self Test 368 Chapter 8 Location Strategies 369 GLOBAL COMPANY PROFILE: FedEx: Location Provides Competitive Advantage for FedEx 370 The Strategic Importance of Location 372 Factors That Affect Location Decisions 373 Labor Productivity 374 Exchange Rates and Currency Risk 374 Costs 374 OM in Action: Iowa—Home of Corn and Facebook 375 Political Risk, Values, and Culture 375 Proximity to Markets 375 Proximity to Suppliers 376 Proximity to Competitors (Clustering) 376 Methods of Evaluating Location Alternatives 376
Bibliography 366 Supplement 7 Rapid Review 367 Self Test 368 Chapter 8 Location Strategies 369 GLOBAL COMPANY PROFILE: FedEx: Location Provides Competitive Advantage for FedEx 370 The Strategic Importance of Location 372 Factors That Affect Location Decisions 373 Labor Productivity 374 Exchange Rates and Currency Risk 374 Costs 374 OM in Action: Iowa—Home of Corn and Facebook 375 Political Risk, Values, and Culture 375 Proximity to Markets 375 Proximity to Suppliers 376 Proximity to Competitors (Clustering) 376 Methods of Evaluating Location Alternatives 376 OM in Action: Denmark's Meat Cluster 377
Bibliography 366 Supplement 7 Rapid Review 367 Self Test 368 Chapter 8 Location Strategies 369 GLOBAL COMPANY PROFILE: FedEx: Location Provides Competitive Advantage for FedEx 370 The Strategic Importance of Location 372 Factors That Affect Location Decisions 373 Labor Productivity 374 Exchange Rates and Currency Risk 374 Costs 374 OM in Action: Iowa—Home of Corn and Facebook 375 Political Risk, Values, and Culture 375 Proximity to Markets 375 Proximity to Suppliers 376 Proximity to Competitors (Clustering) 376 Methods of Evaluating Location Alternatives 376 OM in Action: Denmark's Meat Cluster 377 The Factor-Rating Method 377
Bibliography 366 Supplement 7 Rapid Review 367 Self Test 368 Chapter 8 Location Strategies 369 GLOBAL COMPANY PROFILE: FedEx: Location Provides Competitive Advantage for FedEx 370 The Strategic Importance of Location 372 Factors That Affect Location Decisions 373 Labor Productivity 374 Exchange Rates and Currency Risk 374 Costs 374 OM in Action: Iowa—Home of Corn and Facebook 375 Political Risk, Values, and Culture 375 Proximity to Markets 375 Proximity to Suppliers 376 Proximity to Competitors (Clustering) 376 Methods of Evaluating Location Alternatives 376 OM in Action: Denmark's Meat Cluster 377 The Factor-Rating Method 377 Locational Cost-Volume Analysis 378
Bibliography 366 Supplement 7 Rapid Review 367 Self Test 368 Chapter 8 Location Strategies 369 GLOBAL COMPANY PROFILE: FedEx: Location Provides Competitive Advantage for FedEx 370 The Strategic Importance of Location 372 Factors That Affect Location Decisions 373 Labor Productivity 374 Exchange Rates and Currency Risk 374 Costs 374 OM in Action: Iowa—Home of Corn and Facebook 375 Political Risk, Values, and Culture 375 Proximity to Markets 375 Proximity to Suppliers 376 Proximity to Competitors (Clustering) 376 Methods of Evaluating Location Alternatives 376 OM in Action: Denmark's Meat Cluster 377 The Factor-Rating Method 377 Locational Cost-Volume Analysis 378 Center-of-Gravity Method 380
Bibliography 366 Supplement 7 Rapid Review 367 Self Test 368 Chapter 8 Location Strategies 369 GLOBAL COMPANY PROFILE: FedEx: Location Provides Competitive Advantage for FedEx 370 The Strategic Importance of Location 372 Factors That Affect Location Decisions 373 Labor Productivity 374 Exchange Rates and Currency Risk 374 Costs 374 OM in Action: Iowa—Home of Corn and Facebook 375 Political Risk, Values, and Culture 375 Proximity to Markets 375 Proximity to Suppliers 376 Proximity to Competitors (Clustering) 376 Methods of Evaluating Location Alternatives 376 OM in Action: Denmark's Meat Cluster 377 The Factor-Rating Method 377 Locational Cost-Volume Analysis 378 Center-of-Gravity Method 380 Transportation Model 381
Bibliography 366 Supplement 7 Rapid Review 367 Self Test 368 Chapter 8 Location Strategies 369 GLOBAL COMPANY PROFILE: FedEx: Location Provides Competitive Advantage for FedEx 370 The Strategic Importance of Location 372 Factors That Affect Location Decisions 373 Labor Productivity 374 Exchange Rates and Currency Risk 374 Costs 374 OM in Action: Iowa—Home of Corn and Facebook 375 Political Risk, Values, and Culture 375 Proximity to Markets 375 Proximity to Suppliers 376 Proximity to Competitors (Clustering) 376 Methods of Evaluating Location Alternatives 376 OM in Action: Denmark's Meat Cluster 377 The Factor-Rating Method 377 Locational Cost—Volume Analysis 378 Center-of-Gravity Method 380 Transportation Model 381 Service Location Strategy 382
Bibliography 366 Supplement 7 Rapid Review 367 Self Test 368 Chapter 8 Location Strategies 369 GLOBAL COMPANY PROFILE: FedEx: Location Provides Competitive Advantage for FedEx 370 The Strategic Importance of Location 372 Factors That Affect Location Decisions 373 Labor Productivity 374 Exchange Rates and Currency Risk 374 Costs 374 OM in Action: Iowa—Home of Corn and Facebook 375 Political Risk, Values, and Culture 375 Proximity to Markets 375 Proximity to Suppliers 376 Proximity to Competitors (Clustering) 376 Methods of Evaluating Location Alternatives 376 OM in Action: Denmark's Meat Cluster 377 The Factor-Rating Method 377 Locational Cost-Volume Analysis 378 Center-of-Gravity Method 380 Transportation Model 381

Summary 385

Managing Demand 343

Facility Layout at Wheeled Coach 435

Key Terms 385 Ethical Dilemma 386 Discussion Questions 386	Bibliography 436 Chapter 9 Rapid Review 437 Self Test 438
Using Software to Solve Location Problems 386 Solved Problems 387	Chapter 10 Human Resources, Job Design, and Work Measurement 439
Problems 389 CASE STUDY 394 Southern Recreational Vehicle Company 394	GLOBAL COMPANY PROFILE: NASCAR's Racing Teams: High-Performance Teamwork Makes the Difference Between Winning and Losing 440
VIDEO CASE STUDIES 395 Locating the Next Red Lobster Restaurant 395	Human Resource Strategy for Competitive Advantage 442
Where to Place the Hard Rock Cafe 395 Endnote 396	Constraints on Human Resource Strategy 442 Labor Planning 443
Bibliography 396	Employment-Stability Policies 443
Chapter 8 Rapid Review 397	Work Schedules 443
Self Test 398	Job Classifications and Work Rules 444
	Job Design 444
Chapter 9 Layout Strategies 399	Labor Specialization 444
GLOBAL COMPANY PROFILE: McDonald's: McDonald's Looks	Job Expansion 445
for Competitive Advantage Through Layout 400	Psychological Components of Job Design 445
The Strategic Importance of Layout Decisions 402 Types of Layout 402	Self-Directed Teams 446
Office Layout 403	OM in Action: Using Incentives to Unsnarl Traffic Jams
Retail Layout 404	in the OR 447
Servicescapes 407	Motivation and Incentive Systems 447
Warehouse and Storage Layouts 407	Ergonomics and the Work Environment 447 OM in Action: The Missing Perfect Chair 448
OM in Action: Amazon Warehouses Are Full of Robots 408	Methods Analysis 449
Cross-Docking 408	The Visual Workplace 452
Random Stocking 409	Labor Standards 452
Customizing 409	Historical Experience 453
Fixed-Position Layout 409	Time Studies 453
Process-Oriented Layout 410	Predetermined Time Standards 457
Computer Software for Process-Oriented Layouts 414	OM in Action: UPS: The Tightest Ship in the Shipping
Focused Facilities 415	Business 458
Work Cells 415	Work Sampling 459
Focused Work Center 417	Ethics 462
Focused Factory 417	Summary 462
Repetitive and Product-Oriented Layout 417	Key Terms 462
Assembly-Line Balancing 418	Ethical Dilemma 463
Summary 423	Discussion Questions 463
Key Terms 423	Solved Problems 464
Ethical Dilemma 423	Problems 466
Discussion Questions 423	CASE STUDY 469
Using Software to Solve Layout Problems 424 Solved Problems 425	Fast & Fresh Pastry 469
Problems 427	VIDEO CASE STUDIES 469
CASE STUDY 433	The "People" Focus: Human Resources at Alaska Airlines 470
State Automobile License Renewals 433	Hard Rock's Human Resource Strategy 470
VIDEO CASE STUDIES 434	Bibliography 470
Laying Out Arnold Palmer Hospital's New Facility 434	Chapter 10 Rapid Review 471
	The state of the s

Self Test 472

DADT	TUDEE	Managina	Oneveliene
PAKI	THREE	Managing	uperations

473

Chapter 11 Supply Chain Management 473

GLOBAL COMPANY PROFILE: Red Lobster: Red Lobster's Supply Chain Yields a Competitive Advantage 474

The Supply Chain's Strategic Importance 476

OM in Action: A Rose Is a Rose, but Only If It Is Fresh 478

Sourcing Issues: Make-or-Buy and

Outsourcing 478

Make-or-Buy Decisions 479

Outsourcing 479

Six Sourcing Strategies 479

Many Suppliers 479

Few Suppliers 479

OM in Action: The Complex Supply Chain for Apple

and Samsung 480

Vertical Integration 480

Joint Ventures 481

Keiretsu Networks 481

Virtual Companies 481

Supply Chain Risk 481

Risks and Mitigation Tactics 482

Security and JIT 483

Managing the Integrated Supply Chain 483

Issues in Managing the Integrated Supply Chain

Opportunities in Managing the Integrated Supply

Chain 484

Building the Supply Base 485

Supplier Evaluation 486

Supplier Development 486

Negotiations 486

Contracting 487

Centralized Purchasing 487

E-Procurement 487

Logistics Management 488

Shipping Systems 488

Warehousing 489

Third-Party Logistics (3PL) 489

OM in Action: DHL's Role in the Supply Chain 490

Distribution Management 490

Ethics and Sustainable Supply Chain

Management 491

Supply Chain Management Ethics 491

Establishing Sustainability in Supply

Chains 492

Measuring Supply Chain Performance 492

Assets Committed to Inventory 492

Benchmarking the Supply Chain 494

The SCOR Model 495

Summary 496

Key Terms 496

Ethical Dilemma 496

Discussion Questions 496

Solved Problem 497

Problems 497

VIDEO CASE STUDIES 499

Darden's Global Supply Chains 499

Supply Chain Management at Regal Marine 499

Arnold Palmer Hospital's Supply Chain 500

Bibliography 500

Chapter 11 Rapid Review 501

Self Test 502

Supply Chain Management Supplement 11 Analytics 503

Techniques for Evaluating Supply Chains 504 Evaluating Disaster Risk in the Supply Chain 504

Managing the Bullwhip Effect 505

A Bullwhip Effect Measure 506

OM in Action: RFID Helps Control the Bullwhip

Supplier Selection Analysis 508

Transportation Mode Analysis 509

Warehouse Storage 509

Summary 511

Discussion Questions 511

Solved Problems 511

Problems 513

Bibliography 516

Supplement 11 Rapid Review 517

Self Test 518

Chapter 12 Inventory Management 519

GLOBAL COMPANY PROFILE: Amazon.com: Inventory Management Provides Competitive Advantage at Amazon.com 520

The Importance of Inventory 522

Functions of Inventory 522

Types of Inventory 522

Managing Inventory 523

ABC Analysis 523

OM in Action: Inventory Accuracy at Milton Bradley 525

Record Accuracy 525

Cycle Counting 525

Control of Service Inventories 526

OM in Action: Retail's Last 10 Yards 527

Inventory Models 527

Independent vs. Dependent Demand 527

Holding, Ordering, and Setup Costs 527

Inventory Models for Independent Demand 528 The Basic Economic Order Quantity (EOQ)	Summary 584 Key Terms 584
Model 528	Ethical Dilemma 585
Minimizing Costs 529	Discussion Questions 585
Reorder Points 533	Using Software for Aggregate Planning 586
Production Order Quantity Model 534	Solved Problems 588
Quantity Discount Models 537	Problems 589
Probabilistic Models and Safety Stock 540	CASE STUDY 593
Other Probabilistic Models 543	
Single-Period Model 545	Andrew-Carter, Inc. 593 VIDEO CASE STUDY 594
Fixed-Period (P) Systems 546	
Summary 547	Using Revenue Management to Set Orlando Magic Ticket Prices 594
Key Terms 547	Bibliography 594
Ethical Dilemma 547	Chapter 13 Rapid Review 595
Discussion Questions 547	Self Test 596
Using Software to Solve Inventory Problems 548 Solved Problems 549	
Problems 552	Chapter 14 Material Requirements Planning (MRP) and ERP 597
CASE STUDY 557	
Zhou Bicycle Company 557	GLOBAL COMPANY PROFILE: Wheeled Coach: MRP
VIDEO CASE STUDIES 558	Provides a Competitive Advantage for Wheeled Coach 598
Managing Inventory at Frito-Lay 558	Dependent Demand 600
Inventory Management at Celebrity Cruises 558	Dependent Inventory Model Requirements 600
Inventory Control at Wheeled Coach 559	Master Production Schedule 601
Endnotes 560	Bills of Material 602
Bibliography 560	
Chapter 12 Rapid Review 561	Accurate Inventory Records 604
Self Test 562	Purchase Orders Outstanding 604
Chapter 13 Aggregate Planning and S&OP 563	Lead Times for Components 604
GLOBAL COMPANY PROFILE: Frito-Lay: Aggregate Planning	MRP Structure 605
Provides a Competitive Advantage at Frito-Lay 564	MRP Management 609
The Planning Process 566	MRP Dynamics 609
Sales and Operations Planning 567	MRP Limitations 610
The Nature of Aggregate Planning 568	Lot-Sizing Techniques 610
OM in Action: Building the Plan at Snapper 569	Extensions of MRP 614
Aggregate Planning Strategies 569	Material Requirements Planning II (MRP II) 614
Capacity Options 569	Closed-Loop MRP 615
Demand Options 570	Capacity Planning 615
Mixing Options to Develop a Plan 571	MRP in Services 617
Methods for Aggregate Planning 572	Distribution Resource Planning (DRP) 618
Graphical Methods 572	Enterprise Resource Planning (ERP) 618
Mathematical Approaches 577	OM in Action: Managing Benetton with ERP
Aggregate Planning in Services 579	Software 619
Restaurants 580	ERP in the Service Sector 621
Hospitals 580	Summary 621
National Chains of Small Service Firms 580	Key Terms 621
Miscellaneous Services 580	Ethical Dilemma 621
Airline Industry 581	Discussion Questions 622
Revenue Management 581	Using Software to Solve MRP Problems 622
OM in Action: Revenue Management Makes Disney	Solved Problems 623
the "King" of the Broadway Jungle 582	Problems 626

CASE STUDY 630	Endnotes 670
Hill's Automotive, Inc. 630	Bibliography 670
VIDEO CASE STUDIES 630	Chapter 15 Rapid Review 671
When 18,500 Orlando Magic Fans Come to Dinner 630	Self Test 672
MRP at Wheeled Coach 631	Chantar 16 Loan Anarationa 672
Endnotes 631	Chapter 16 Lean Operations 673
Bibliography 632	GLOBAL COMPANY PROFILE: Toyota Motor Corporation:
Chapter 14 Rapid Review 633	Achieving Competitive Advantage with Lean Operations at Toyota Motor Corporation 674
Self Test 634	Lean Operations 676
Chapter 15 Short-Term Scheduling 635	Eliminate Waste 676
GLOBAL COMPANY PROFILE: Alaska Airlines: Scheduling Flights When Weather Is the Enemy 636	OM in Action: Toyota's New Challenge 677 Remove Variability 678
The Importance of Short-Term Scheduling 638	Improve Throughput 678
Scheduling Issues 638	Lean and Just-in-Time 678
Forward and Backward Scheduling 639	Supplier Partnerships 679
OM in Action: Prepping for the Orlando Magic	Lean Layout 680
Basketball Game 640	Lean Inventory 681
Finite and Infinite Loading 640	Lean Scheduling 684
Scheduling Criteria 640	Lean Quality 687
Scheduling Process-Focused Facilities 641	Lean and the Toyota Production System 687
Loading Jobs 641	Continuous Improvement 687
Input-Output Control 642	Respect for People 687
Gantt Charts 643	OM in Action: Dr Pepper's Move to Kaizen 687
Assignment Method 644	Processes and Standard Work Practice 688
Sequencing Jobs 647	Lean Organizations 688
Priority Rules for Sequencing Jobs 647	Building a Lean Organization 688
Critical Ratio 650	OM in Action: Lean Delivers the Medicine 689
Sequencing N Jobs on Two Machines: Johnson's	Lean Sustainability 689
Rule 651	Lean in Services 689
Limitations of Rule-Based Sequencing Systems 652	Summary 690
Finite Capacity Scheduling (FCS) 653	Key Terms 690
Scheduling Services 654	Ethical Dilemma 691
OM in Action: Starbucks' Controversial Scheduling	Discussion Questions 691
Software 655	Solved Problem 691 Problems 692
Scheduling Service Employees with Cyclical	VIDEO CASE STUDIES 693
Scheduling 655	
Summary 657	Lean Operations at Alaska Airlines 693 JIT at Arnold Palmer Hospital 693
Key Terms 657	Endnote 694
Ethical Dilemma 657	Bibliography 694
Discussion Questions 657	Chapter 16 Rapid Review 695
Using Software for Short-Term Scheduling 658	Self Test 696
Solved Problems 660	
Problems 662	Chapter 17 Maintenance and Reliability 697
CASE STUDY 666	GLOBAL COMPANY PROFILE: Orlando Utilities Commission:
Old Oregon Wood Store 666 VIDEO CASE STUDIES 667	Maintenance Provides a Competitive Advantage for the Orlando Utilities Commission 698
From the Eagles to the Magic: Converting the Amway Center 667	The Strategic Importance of Maintenance and Reliability 700

Reliability 701

Scheduling at Hard Rock Cafe 669

System Reliability 701
Providing Redundancy 703

Maintenance 705
Implementing Preventive Maintenance 705
Increasing Repair Capabilities 708
Autonomous Maintenance 708

Total Productive Maintenance 709

Summary 709

Key Terms 709

Ethical Dilemma 709

Discussion Questions 709
Using Software to Solve Reliability Problems 710
Solved Problems 710
Problems 710
VIDEO CASE STUDY 712

Maintenance Drives Profits at Frito-Lay 712
Bibliography 712
Chapter 17 Rapid Review 713
Self Test 714

PART FOUR Business Analytics Modules

715

Module A Decision-Making Tools 715

The Decision Process in Operations 716 Fundamentals of Decision Making 716 Decision Tables 717

Types of Decision-Making Environments 718

Decision Making Under Uncertainty 718

Decision Making Under Risk 719

Decision Making Under Certainty 720 Expected Value of Perfect Information

(EVPI) 720

Decision Trees 722

A More Complex Decision Tree 723

Summary 725 Key Terms 725

Discussion Questions 725

Using Software for Decision Models 725

Solved Problems 727

Problems 728 CASE STUDY 732

Festival App 732

Endnote 732

Bibliography 732

Module A Rapid Review 733

Self Test 734

Module B Linear Programming 735

Why Use Linear Programming? 736
Requirements of a Linear Programming
Problem 736

Formulating Linear Programming Problems 736

Glickman Electronics Example 737

Graphical Solution to a Linear Programming Problem 738

Graphical Representation of Constraints 738 Iso-Profit Line Solution Method 739

Corner-Point Solution Method 741

Sensitivity Analysis 741

Sensitivity Report 742

Changes in the Resources or Right-Hand-Side

Values 742

Changes in the Objective Function Coefficient 743

Solving Minimization Problems 744

OM in Action: LP at UPS 745

Linear Programming Applications 746

Production-Mix Example 746

Diet Problem Example 747

Labor Scheduling Example 748

The Simplex Method of LP 749

Integer and Binary Variables 749

Creating Integer and Binary Variables 749
Linear Programming Applications with Binary

Variables 750

A Fixed-Charge Integer Programming

Problem 751

Summary 752

Key Terms 752

Discussion Questions 752

Using Software to Solve LP Problems 752

Solved Problems 754

Problems 756

CASE STUDY 761

GuitarsToday: Assembly 761

VIDEO CASE STUDY 761

Scheduling Challenges at Alaska Airlines 761

Endnotes 762 Bibliography 762

Module B Rapid Review 763

Self Test 764

Module C Transportation Models 765

Transportation Modeling 766

Developing an Initial Solution 767

The Northwest-Corner Rule 767

The Intuitive Lowest-Cost Method 769

Graphical Techniques for Cleaning Data 848 Excel Techniques for Cleaning Data 847

Using Excel's PivotTable Tool 850

The Stepping-Stone Method 770	Module E Learning Curves 811
Special Issues in Modeling 773	What Is a Learning Curve? 812
Demand Not Equal to Supply 773	Learning Curves in Services and Manufacturing 813
Degeneracy 773	Applying the Learning Curve 814
Summary 774	Doubling Approach 814
Key Terms 774	Formula Approach 814
Discussion Questions 774	Learning-Curve Table Approach 815
Using Software to Solve Transportation Problems 774	Strategic Implications of Learning Curves 818 Limitations of Learning Curves 819
Solved Problems 776	Summary 819
Problems 777	Key Term 819
CASE STUDY 779	Discussion Questions 819
Custom Vans, Inc. 779	Using Software for Learning Curves 820
Bibliography 780	Solved Problems 820
Module C Rapid Review 781	Problems 821
Self Test 782	CASE STUDY 823
	SMT's Negotiation with IBM 823
Module D Waiting-Line Models 783	Bibliography 824
Queuing Theory 784	Module E Rapid Review 825
Characteristics of a Waiting-Line System 784	Self Test 826
Arrival Characteristics 784	
Waiting-Line Characteristics 786	Module F Simulation 827
Service Characteristics 786	What Is Simulation? 828
Measuring a Queue's Performance 788	Advantages and Disadvantages of Simulation 829
OM in Action: Zero Wait Time Guarantee at This Michigan	Monte Carlo Simulation 830
Hospital's ER 788	OM in Action: Simulation Takes the Kinks Out of
Queuing Costs 789	Starbucks' Lines 833
The Variety of Queuing Models 789	Simulation with Two Decision Variables: An Inventory Example 833
Model A (M/M/1): Single-Server Queuing Model with Poisson Arrivals and Exponential	Summary 835
Service Times 790	Key Terms 835
Model B (M/M/S): Multiple-Server Queuing	Discussion Questions 835
Model 792	Using Software in Simulation 836
Model C (M/D/1): Constant-Service-Time Model 797	Solved Problems 837
Little's Law 798	Problems 838
Model D (M/M/1 with Finite Source): Finite-Population Model 798	CASE STUDY 841
Other Queuing Approaches 800	Alabama Airlines' Call Center 841
Summary 800	Endnote 842
Key Terms 800	Bibliography 842
Discussion Questions 801	Module F Rapid Review 843
Using Software to Solve Queuing Problems 801	Self Test 844
Solved Problems 802	Module G Applying Analytics to Big Data
Problems 803	in Operations Management 845
CASE STUDY 807	Introduction to Big Data and Business Analytics 846
New England Foundry 807	OM in Action: UPS Forecasting Improves Logistics
Waiting in line: QuickMart Grocery 808	Planning Through Predictive Analysis 847
Endnotes 808	Data Management 847

Bibliography 808

Self Test 810

Module D Rapid Review 809

Data Visualization 852 Using Excel's Visualization Tools 852 Predictive and Prescriptive Business Analytics Tools 854 Other Business Analytics Tools Not Covered in This Text 854 Summary 855 Key Terms 855 Discussion Questions Solved Problems 856 Problems 857

Endnote 857 Bibliography 858 Module G Rapid Review 859 Self Test 860 Appendix I **Normal Curve Areas A2 Using Excel OM and POM for** Appendix II Windows **A4** Appendix III **Solutions to Even-Numbered Problems A8**

Name Index 11 **General Index** 14

ONLINE TUTORIALS (located at MyLab Operations Management)

1. Statistical Tools for Managers

Discrete Probability Distributions T1-2 Expected Value of a Discrete Probability Distribution T1-3 Variance of a Discrete Probability Distribution T1-3 Continuous Probability Distributions T1-4 The Normal Distribution T1-4

Summary T1-7 Key Terms T1-7 Discussion Questions T1-7 Problems T1-7 Bibliography T1-7

Acceptance Sampling T2-1

Sampling Plans T2-2 Single Sampling T2-2 Double Sampling T2-2 Sequential Sampling T2-2 Operating Characteristic (OC) Curves T2-2 Producer's and Consumer's Risk T2-3 Average Outgoing Quality T2-5 Summary T2-6 Key Terms T2-6 Solved Problem T2-7 Discussion Questions T2-7 Problems T2-7

The Simplex Method of Linear Programming T3-1

Converting the Constraints to Equations T3-2 Setting Up the First Simplex Tableau T3-2 Simplex Solution Procedures T3-4 Summary of Simplex Steps for Maximization Problems T3-6 Artificial and Surplus Variables T3-7 Solving Minimization Problems T3-7 Summary T3-8 Key Terms T3-8 Solved Problem T3-8

Discussion Questions T3-8 Problems T3-9

The MODI and VAM Methods of Solving **Transportation Problems** T4-1

MODI Method T4-2 How to Use the MODI Method T4-2 Solving the Arizona Plumbing Problem with MODI T4-2

Vogel's Approximation Method: Another Way to Find an Initial Solution T4-4 Discussion Questions T4-8 Problems T4-8

5. Vehicle Routing and Scheduling T5-1

Introduction T5-2 Service Delivery Example: Meals-for-ME T5-2 Objectives of Routing and Scheduling Problems T5-2 Characteristics of Routing and Scheduling Problems T5-3 Classifying Routing and Scheduling Problems T5-3 Solving Routing and Scheduling Problems T5-4 Routing Service Vehicles T5-5 The Traveling Salesman Problem Multiple Traveling Salesman Problem T5-8

The Vehicle Routing Problem T5-9 Cluster First, Route Second Approach T5-10 Scheduling Service Vehicles T5-11 The Concurrent Scheduler Approach T5-13 Other Routing and Scheduling Problems T5-13 Summary T5-14

Key Terms T5-15 Discussion Questions T5-15 Problems T5-15 CASE STUDY T5-17

Routing and Scheduling of Phlebotomists T5-17 Bibliography T5-17

New to This Edition

Operations is an exciting area of management that has a profound effect on productivity. The goal of this text and MyLab Operations Management is to present students a broad introduction to the field of operations in a realistic, practical, and applied manner. We want students to understand how operations work within an organization by seeing first-hand what goes on behind the scenes at a concert or major sports event; place an order through Amazon.com; board a flight on Alaska Airlines; or take a cruse with Celebrity Cruises. This text and MyLab Operations Management offer behind the scenes views that no other product on the market provides and one that students tell us they value because they gain a true understanding of operations.

With each edition, we work to gather feedback from instructors and students to enhance our text and MyLab. Based on that feedback, we have added the following new features and improvements.

Video Cases - Celebrity Cruise Line

With each edition, we offer in MyLab Operations Management integrated Video Cases as a valuable teaching tool for students. These short videos help readers see and understand operations in action within a variety of industries. With this edition, we are pleased to take you behind the scenes of Celebrity Cruises, one of the world's premier cruise lines. This fascinating organization opened its doors—and ships—for us to examine and share with you leading-edge OM in the cruise line industry.

The videos provide an inside look at:

- the 10 operations decisions at Celebrity Cruises (Chapter 1);
- how Celebrity Cruises designs a new product (Chapter 5);
- Celebrity's "Save-the-Waves" sustainability program (Supplement 5);
- how Celebrity Cruises treats quality as the heartbeat of the company (Chapter 6); and
- inventory management at Celebrity Cruises (Chapter 12).

Celebrity Cruises: Operations Management at Sea

On any given day, Celebrity Cruises, Inc. has tens of thousands of passengers at sea on more than a dozen spectacular ships, spanning 7 continents and 75 countries. With this level of capital investment along with the responsibility for the happiness and safety of so many passengers, excellence in operations is required. To make it all work, the 10 operations management decisions must be executed flawlessly. From product design (which encompasses the ship's layout, the food, and 300 destinations), to scheduling, supply chain, inventory, personnel, maintenance, and the processes that hold them together, OM is critical.

Cruise lines require precise scheduling of ships, with down-to-the-minute docking and departure times. In addition to ship and port scheduling, some 2,000 plus crew members must be scheduled. And there are many schedule variations. Entertainers may arrive and leave at each port, while officers may have a schedule of 10 weeks on and 10 weeks off. Other crew members have onboard commitments varying from 4 to 9 months.

With \$400 million invested in a ship and more than 5,000 lives involved in a cruise, detailed processes to ensure maintenance and reliability are vital. The modern ship is a technological marvel with hundreds of electronic monitors operating 24/7 to track everything from ship speed and location, to sea depth, to shipboard power demand and cabin temperature.

Celebrity's ship layout, destinations, and routing are adjusted to meet seasonal demands and the expectations of its premium market segment. With destinations from Alaska to Europe to Asia, crews are recruited worldwide, with as many as 70 nationalities represented. Instilling a quality culture requires an aggressive quality service orientation and, of course, meticulous cleanliness

and attention to detail. Processes for food preparation, laundry

quality, and maintenance are complete and detailed.

A cruise ship, as a moving city, requires a comprehensive and precise supply chain that replenishes everything from food to fuel to soap and water. Land-based buyers support Celebrity's annual food and beverage purchases that exceed \$110 million. Included in these expenditures are weekly shipments of 6 to 10 containers from the Miami headquarters destined for ships in European ports. An onboard staff organizes inventories to support this massive operation. The logistics effort includes hedging the weekly use of 24,000 gallons of fuel per ship with purchases 6 years into the future. Reliable global supply chains have been developed that deliver the required inventory on a tight time frame.

These crucial shipboard systems typically represent the best of operations management. Such is the case at Celebrity Cruises.

Discussion Questions*

- Describe how the 10 OM decisions are implemented at Celebrity Cruises, Inc.
- 2. Identify how the 10 OM decisions at Celebrity Cruises differ from those decisions at a manufacturing firm.
- Identify how the 10 OM decisions at Celebrity Cruises differ from those decisions at a retail store.
- 4. How are hotel operations on a ship different from those at a land-based hotel?

*You may wish to view the video that accompanies this case before addressing these questions.



In addition, we continue to offer our previous Video Cases that cover: Alaska Airlines, Orlando Magic basketball team, Frito-Lay, Darden/Red Lobster Restaurants, Hard Rock Cafe, Arnold Palmer Hospital, Wheeled Coach Ambulances, and Regal Marine.

We take the integration of our video case studies seriously, and for this reason, all of our videos are **created by the authors**, with the outstanding coauthorship of Beverly Amer at Northern Arizona University, to explicitly match text content and terminology.

46 Video Cases Listed by Chapter (new videos in bold)

- Frito-Lay: Operations Management in Manufacturing (Chapter 1)
- Celebrity Cruises: Operations Management at Sea (Chapter 1)
- Hard Rock Cafe: Operations Management in Services (Chapter 1)
- Strategy at Regal Marine (Chapter 2)
- Hard Rock Cafe's Global Strategy (Chapter 2)
- Outsourcing Offshore at Darden (Chapter 2)
- Project Management at Arnold Palmer Hospital (Chapter 3)
- Managing Hard Rock's Rockfest (Chapter 3)
- Forecasting Ticket Revenue for Orlando Magic Basketball Games (Chapter 4)
- Forecasting at Hard Rock Cafe (Chapter 4)
- Celebrity Cruises Designs a New Ship (Chapter 5)
- Product Design at Regal Marine (Chapter 5)
- Building Sustainability at the Orlando Magic's Amway Center (Supplement 5)
- "Saving the Waves" at Celebrity Cruises (Supplement 5)
- Green Manufacturing and Sustainability at Frito-Lay (Supplement 5)
- Quality Counts at Alaska Airlines (Chapter 6)
- The Culture of Quality at Arnold Palmer Hospital (Chapter 6)
- Celebrity Cruises: A Premium Experience (Chapter 6)
- Quality at the Ritz-Carlton Hotel Company (Chapter 6)
- Frito-Lay's Quality-Controlled Potato Chips (Supplement 6)
- Farm to Fork: Quality at Darden Restaurants (Supplement 6)
- Alaska Airlines: 20-Minute Baggage Process—Guaranteed! (Chapter 7)
- Process Strategy at Wheeled Coach (Chapter 7)
- Process Analysis at Arnold Palmer Hospital (Chapter 7)
- Capacity Planning at Arnold Palmer Hospital (Supplement 7)
- Locating the Next Red Lobster Restaurant (Chapter 8)
- Where to Place the Hard Rock Cafe (Chapter 8)
- Facility Layout at Wheeled Coach (Chapter 9)
- Laying Out Arnold Palmer Hospital's New Facility (Chapter 9)
- The "People" Focus: Human Resources at Alaska Airlines (Chapter 10)
- Hard Rock's Human Resource Strategy (Chapter 10)
- Darden's Global Supply Chains (Chapter 11)
- Supply Chain Management at Regal Marine (Chapter 11)
- Arnold Palmer Hospital's Supply Chain (Chapter 11)
- Inventory Management at Celebrity Cruises (Chapter 12)
- Managing Inventory at Frito-Lay (Chapter 12)
- Inventory Control at Wheeled Coach (Chapter 12)
- Using Revenue Management to Set Orlando Magic Ticket Prices (Chapter 13)
- When 18,500 Orlando Magic Fans Come to Dinner (Chapter 14)
- MRP at Wheeled Coach (Chapter 14)
- From the Eagles to the Magic: Converting the Amway Center (Chapter 15)
- Scheduling at Hard Rock Cafe (Chapter 15)
- Lean Operations at Alaska Airlines (Chapter 16)
- JIT at Arnold Palmer Hospital (Chapter 16)
- Maintenance Drives Profits at Frito-Lay (Chapter 17)
- Scheduling Challenges at Alaska Airlines (Module B)

Videos from Recent Graduates for Students

Located in MyLab Operations Management are brief videos of many recent grads who now work in some aspect of operations management. These 2- to 4-minute video clips feature young professionals talking about their jobs in the gamut of OM functions—each tied to a specific chapter and accompanied by multiple-choice quizzes that may be assigned. Each recent grad also talks about tips for success in the job market. This is sure to be a popular feature to engage students!

More Homework Problems—Quantity, Algorithmic, and Conceptual

We know that a vast selection of quality homework problems, ranging from easy to challenging (denoted by one to four dots), is critical for both instructors and students. Instructors need a broad selection of problems to choose from for homework, quizzes, and exams—without reusing the same set from semester to semester. We take pride in having more problems—by far, with 818—than any other OM text.

For this edition, we have added several **HUNDRED** new algorithmic problems and concept questions in MyLab Operations Management!

New Module Called "Applying Analytics to Big Data in Operations Management"

The marriage of business analytics, big data, and operations/supply chain management is a revolutionary change in our field. We are the first text to include a chapter (Module G) on this subject, which includes sections on data management, data visualization, and predictive and prescriptive business analytics tools. The topics include heat maps, conditional formatting for cleaning data, and pivot tables. The module includes numerous exercises that will use students' Excel skills and show them the power of Excel in Big Data.

Detailed Chapter-by-Chapter Changes

Chapter 1: Operations and Productivity

We introduced two new learning objectives for the chapter: "*Identify* the 10 strategic decisions of operations management" and "*Identify* career opportunities in operations management." Our first new video case study is called "Celebrity Cruises: Operations Management at Sea." We updated several entries for the Globalization Era in Figure 1.4. We updated Table 1.4 to reflect employment in various sectors. Finally, we added a new discussion question.

Chapter 2: Operations Strategy in a Global Environment

We updated Figure 2.1 on the growth of world trade and added several key historical events to the graph. We added the new key term *operational hedging*. There are two new OM in Action boxes in this chapter: "Amazon Updates Sears' Strategy" and "China Outsources Too—to Ethiopia." Finally, we updated Figure 2.5 to reflect product life cycle changes.

Chapter 3: Project Management

The Bechtel Global Profile has been rewritten and we have added four new homework problems.

Chapter 4: Forecasting

There are eight new homework problems in this chapter.

Chapter 5: Design of Goods and Services

We modified Figure 5.2 to present the cash flows more clearly. We introduced a discussion of *additive manufacturing* as a new key term to subsume 3-D printing. We added a new discussion of *augmented reality*. There are two new OM in Action boxes: "Product Design at McDonald's" and "Amazon Pushes Product Design." Our second new video case study is called "Celebrity Cruises



Kimberly Gersh, Project Manager, Little Green River Software

Designs a New Ship." We replaced the section on PCN Analysis with a new discussion on service design. We added two discussion questions and have seven new homework problems in this chapter.

Supplement 5: Sustainability in the Supply Chain

There is a new video case study called "Saving the Waves at Celebrity Cruises." We've also added new material on the circular economy and on ISO 50001. There is also a new OM in Action box called "Designing for the End of Life."

Chapter 6: Managing Quality

Our new video case study is called "Celebrity Cruises: A Premium Experience." There is also a new OM in Action box called "Inspecting the Boeing 787," new material on testing Samsung smart phones, and four new homework problems.

Supplement 6: Statistical Process Control

We have added 14 new homework problems and updated the OM in Action box called "Landing a Seat with Frequent Flyer Miles."

Chapter 7: Process Strategies

We updated Figure 7.8 to simplify the presentation of degree of customization and labor for services. We added an OM in Action box called "500,000 Tons of Steel; 14 Jobs." Finally, we updated Table 7.4 to provide more examples of technology's impact on services.

Supplement 7: Capacity and Constraint Management

We modified the numbers used to compute actual output in Table S7.1. We modified Figure S7.6 to improve the exposition for the four approaches to capacity expansion. We added 10 new homework problems for this supplement. Finally, we updated the birth rates in Table S7.4 for the Arnold Palmer Hospital case.

Chapter 8: Location Strategies

We have added seven new homework problems to this chapter.

Chapter 9: Layout Strategies

There is a new OM in Action box called "Amazon Warehouses are Full of Robots," and we have made major revisions to our coverage of Work Cells, Focused Facilities, Focused Work Centers, and Focused Factories. There are also four new homework problems.

Chapter 10: Human Resources, Job Design, and Work Measurement

We have added five new homework problems to this chapter.

Chapter 11: Supply Chain Management

We begin the chapter with a new Global Company Profile featuring Red Lobster. We've added a new section on blockchain, a new OM in Action box called "Samsung and Apple's Complex Supply Chain," and updated our treatment of SCOR. We also added three new homework problems.

Supplement 11: Supply Chain Management Analytics

There is a new discussion question and three new homework problems.

Chapter 12: Inventory Management

There is a new video case study called "Inventory Management at Celebrity Cruises." We have also revised the Amazon Global Company Profile and expanded coverage of the single period model. In addition, there are 13 new homework problems.

Chapter 13: Aggregate Planning and S&OP

We've added three new homework problems to this chapter.

Chapter 14: Material Requirements Planning (MRP) and ERP

We deleted Figure 14.6 and moved the presentation of *allocated items* into Example 3. Under *MRP Management*, we introduced a new section and key term for *demand-driven MRP*, along with a new associated Figure 14.6. A discussion of *blockchains* is introduced in the *Enterprise Resource Planning (ERP)* section. Finally, five new homework problems were added for this chapter.

Chapter 15: Short-Term Scheduling

There are six new homework problems to this chapter.

Chapter 16: Lean Operations

There is a new OM in Action box, "Dr. Pepper's Move to Kaizen," and two new homework problems.

Chapter 17: Maintenance and Reliability

There is new coverage of predictive maintenance, and there are three new homework problems.

Module A: Decision Making Tools

There is a new case study, "Festival App," and seven new homework problems.

Module B: Linear Programming

We have added seven new homework problems to this module.

Module C: Transportation Models

We have added one new homework problem to this module.

Module D: Waiting-Line Models

There are five new homework problems in this module.

Module E: Learning Curves

We have revised Figure E.1, which deals with exponential and log-log learning graphs.

Module F: Simulation

There are three new homework problems in this module.

Module G: Applying Analytics to Big Data in Operations Management

This new module includes sections on big data and business analytics, data management, data visualization, and predictive and prescriptive business analytics tools. There are 10 homework problems, two solved problems, and eight discussion questions.

Solving Teaching and Learning Challenges

Now in its 13th edition, the text and MyLab Operations Management provide an extremely comprehensive learning package. This robust program addresses teaching and learning challenges and affords the student with opportunities to learn and practice employable skills. Here are just a few of the key elements offered with this textbook and MyLab Operations Management.

MyLab Operations Management

MyLab Operations Management is the teaching and learning platform that empowers *every* student. When combined with educational content written by the authors, MyLab Operations Management helps deliver the learning outcomes to which students and instructors aspire.



Operations Management Simulations

Five operations management simulations give students hands-on experience in real-world roles, helping them make decisions, think critically, and link course concepts to on-the-job application.

By receiving real-time, dynamic feedback from stakeholders, students see the impact of their choices and can gauge their performance against individual, peer, and system metrics. Results of these simulations are recorded in the MyLab Gradebook.

The five simulations are:

- Project Management (Chapter 3)
- Forecasting (Chapter 4)
- Quality Management (Chapter 6)
- Supply Chain Management (Chapter 11)
- Inventory Management (Chapter 12)

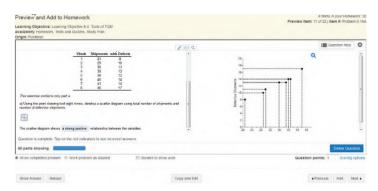
Students tell us that they enjoy learning OM through these simulations!

A Powerful Homework and Test Manager

Problems from the textbook can be assigned to students via a robust platform. This allows instructors to manage, create, and import online homework assignments, quizzes, and tests that are automatically graded. Instructors can choose from a wide range of assignment options, including time limits, proctoring, and maximum number of attempts allowed. The bottom line: MyLab Operations Management means more learning and less time grading.

Learning Aids

Right at the time of learning, students can access Learning Aids like Help Me Solve This, Videos from the authors of similar problems being solved, Ask My Instructor, and eText Pages. All of which provides the student feedback and assistance when they need it most.




Working with Excel Software

Excel use in the Operations Management course is becoming more important, and instructors often ask their students to develop their own Excel spreadsheet models. For this reason, we provide "Creating Your Own Excel Spreadsheets," examples toward the end of numerous chapters.

Decision Support Software

We also provide two decision support software programs, Excel OM for Windows and Mac, and POM for Windows, to help solve homework problems and case studies. More information on these packages can be found in MyLab Operations Management in the Download Center.





Jay, Barry, & Chuck's OM Blog

As a complement to this text, we have created a companion blog, with coordinated features to help teach the OM course. There are teaching tips, highlights of OM items in the news (along with class discussion questions and links), video tips, guest posts by instructors using our text, and much more—all arranged by chapter. To learn more about any chapter topics, visit www.heizerrenderOM.wordpress.com. As instructors prepare their lectures and syllabus, they can scan our blog for discussion ideas, teaching tips, and classroom exercises.

ABOUT THE AUTHORS

JAY HEIZER



BARRY RENDER



The Jesse H. Jones Professor Emeritus of Business Administration, Texas Lutheran University, Seguin, Texas. He received his B.B.A. and M.B.A. from the University of North Texas and his Ph.D. in Management and Statistics from Arizona State University. He was previously a member of the faculty at the University of Memphis, the University of Oklahoma, Virginia Commonwealth University, where he was department chair, and the University of Richmond. He has also held visiting positions at Boston University, George Mason University, the Czech Management Center, and the Otto-Von-Guericke University, Magdeburg.

Dr. Heizer's industrial experience is extensive. He learned the practical side of operations management as a machinist apprentice at Foringer and Company, as a production planner for Westinghouse Airbrake, and at General Dynamics, where he worked in engineering administration. In addition, he has been actively involved in consulting in the OM and MIS areas for a variety of organizations, including Philip Morris, Firestone, Dixie Container Corporation, Columbia Industries, and Tenneco. He holds the CPIM certification from APICS—the Association for Operations Management.

Professor Heizer has co-authored five books and has published more than 30 articles on a variety of management topics. His papers have appeared in the Academy of Management Journal, Journal of Purchasing, Personnel Psychology, Production & Inventory Control Management, APICS—The Performance Advantage, Journal of Management History, IIE Solutions, and Engineering Management, among others. He has taught operations management courses in undergraduate, graduate, and executive programs.

The Charles Harwood Professor Emeritus of Operations Management, Crummer Graduate School of Business, Rollins College, Winter Park, Florida. He received his B.S. in Mathematics and Physics at Roosevelt University, and his M.S. in Operations Research and Ph.D. in Quantitative Analysis at the University of Cincinnati. He previously taught at George Washington University, University of New Orleans, Boston University, and George Mason University, where he held the Mason Foundation Professorship in Decision Sciences and was Chair of the Decision Sciences Department. Dr. Render has also worked in the aerospace industry for General Electric, McDonnell Douglas, and NASA.

Professor Render has co-authored 10 textbooks for Pearson, including Managerial Decision Modeling with Spreadsheets, Quantitative Analysis for Management, Service Management, Introduction to Management Science, and Cases and Readings in Management Science. Quantitative Analysis for Management, now in its 14th edition, is a leading text in that discipline in the United States and globally. Dr. Render's more than 100 articles on a variety of management topics have appeared in Decision Sciences, Production and Operations Management, Interfaces, Information and Management, Journal of Management Information Systems, Socio-Economic Planning Sciences, IIE Solutions, and Operations Management Review, among others. Dr. Render has been honored as an AACSB Fellow and was twice named a Senior Fulbright Scholar. He was Vice President of the Decision Science Institute Southeast Region and served as Software Review Editor for Decision Line for six years and as Editor of the New York Times Operations Management special issues for five years. For nine years, Dr. Render was President of Management Service Associates of Virginia, Inc., whose technology clients included the FBI, NASA, the U.S. Navy, Fairfax County, Virginia, and C&P Telephone. Dr. Render has received Rollins College's Welsh Award as leading Professor and was selected by Roosevelt University as the recipient of the St. Claire Drake Award for Outstanding Scholarship. Dr. Render also received the Rollins College MBA Student Award for Best Overall Course and was named Professor of the Year by full-time MBA students.

Professor of Operations Management and Carson College of Business Ph.D. Program Director, Washington State University, Pullman, Washington. He received his BSBA *summa cum laude* in finance, along with his MSBA and Ph.D. in operations management, from Washington University in St. Louis. For three years, he worked as a financial analyst for Contel Telephone Corporation.

Professor Munson serves as a senior editor for *Production and Operations Management*, and he serves on the editorial review board of four other journals. He has published more than 25 articles in such journals as *Production and Operations Management*, *IIE Transactions*, *Decision Sciences*, *Naval Research Logistics*, *European Journal of Operational Research*, *Journal of the Operational Research Society*, and *Annals of Operations Research*. He is editor of the book *The Supply Chain Management Casebook: Comprehensive Coverage and Best Practices in SCM*, and he has co-authored the research monograph *Quantity Discounts: An Overview and Practical Guide for Buyers and Sellers*. He is also coauthor of *Managerial Decision Modeling: Business Analytics with Spreadsheets* (4th edition), published by deGruyter.

Dr. Munson has taught operations management core and elective courses at the undergraduate, MBA, and Ph.D. levels at Washington State University. He has also conducted several teaching workshops at international conferences and for Ph.D. students at Washington State University. His major awards include winning the Sahlin Faculty Excellence Award for Instruction (Washington State University's top teaching award, 2016); being a Founding Board Member of the Washington State University President's Teaching Academy (2004); winning the WSU College of Business Outstanding Teaching Award (2001 and 2015), Research Award (2004), and Service Award (2009 and 2013); and being named the WSU MBA Professor of the Year (2000 and 2008).

CHUCK MUNSON



Instructor Teaching Resources

This teaching package comes with the following teaching resources.

Supplements available to instructors at http://www.pearsonglobaleditions.com/	Features of the Supplement
Instructor's Resource Manual	Chapter summary
authored by Chuck Munson	Class Discussion Ideas
	Active Classroom Learning Exercises
	Company Videos discussion
	Cinematic Ticklers
	Jay, Barry, and Chuck's OM Blog
	Presentation Slides discussion
	Additional Assignment Ideas
	Internet Resources and Other Supplementary Materials
Instructor's Solutions Manual	The Instructor's Solutions Manual, written by the authors, contains the answers to all of the discussion questions, Ethical Dilemmas, Active Models, and cases in the text, as well as worked-out solutions to all the end-of-chapter problems, additional homework problems, and additional case studies.
Test Bank	More than 1,500 multiple-choice, true-or-false, and essay questions
authored by Jianli Hu, Cerritos College	Keyed by learning objective
	Classified according to difficulty level
	AACSB learning standard identified (Ethical Understanding and Reasoning; Analytical Thinking Skills; Information Technology; Diverse and Multicultural Work; Reflective Thinking; Application of Knowledge)
Computerized TestGen	TestGen allows instructors to
	customize, save, and generate classroom tests.
	edit, add, or delete questions from the Test Item Files.
	analyze test results.
	organize a database of tests and student results.
PowerPoints authored by Jeff Heyl, Lincoln University	An extensive set of PowerPoint presentations is available for each chapter. With well over 2,000 slides, this set has excellent color and clarity. A set of PowerPoints is also available as an ADA-compliant version that meet accessibility standards for students with disabilities. Features include:
	Keyboard and screen reader access
	Alternative text for images
	High contrast between background and foreground colors
Excel Data Files, Excel OM, POM for Windows, and Active Models	The data files are prepared for specific examples and allow users to solve all the marked text examples without reentering any data.
developed by Howard Weiss, Temple	POM for Windows is a powerful tool for easily solving OM problems.
University	 Excel OM is our exclusive user-friendly Excel add-in. Excel OM automatically creates worksheets to model and solve problems. This software is great for student homework, what-if analysis, and classroom demonstrations.
	 Active Models are Excel-based OM simulations, designed to help students understand the quantitative methods shown in the textbook examples. Students may change the data to see how the changes affect the answers.

Acknowledgments

We thank the many individuals who were kind enough to assist us in this endeavor. The following professors provided insights that guided us in this edition (their names are in bold) and in prior editions:

ALABAMA

John Mittenthal University of Alabama

Philip F. Musa

University of Alabama at Birmingham

William Petty *University of Alabama*

Doug Turner
Auburn University

ALASKA

Paul Jordan University of Alaska

ARIZONA

Susan K. Norman

Northern Arizona University

Scott Roberts

Northern Arizona University

Vicki L. Smith-Daniels Arizona State University

Susan K. Williams

Northern Arizona University

CALIFORNIA

Jean-Pierre Amor University of San Diego

Moshen Attaran

California State University-Bakersfield

Ali Behnezhad

California State University–Northridge

Joe Biggs

California Polytechnic State University

Lesley Buehler Ohlone College

Manny Fernandez

Bakersfield College

Rick Hesse *Pepperdine*

Jianli Hu

Cerritos College Ravi Kathuria Chapman University

Richard Martin

California State University–Long

Beach

Ozgur Ozluk

San Francisco State University

Zinovy Radovilsky

California State University-Hayward

Robert Saltzman

San Francisco State University

Robert J. Schlesinger San Diego State University

V. Udayabhanu

San Francisco State University

Rick Wing

San Francisco State University

COLORADO

Peter Billington
Colorado State University—Pueblo

Gregory Stock

University of Colorado at Colorado Springs

CONNECTICUT

David Cadden

Quinnipiac University

Larry A. Flick

Norwalk Community Technical College

FLORIDA

Joseph P. Geunes

University of Florida

Rita Gibson

Embry-Riddle Aeronautical University

Donald Hammond

University of South Florida

Wende Huehn-Brown

St. Petersburg College

Andrew Johnson

University of Central Florida

Adam Munson

University of Florida

Ronald K. Satterfield

University of South Florida

Theresa A. Shotwell

Florida A&M University

Jeff Smith

Florida State University

GEORGIA

John H. Blackstone *University of Georgia*

Johnny Ho

Columbus State University

John Hoft

Columbus State University

John Miller

Mercer University

Nikolay Osadchiy

Emory University

Spyros Reveliotis

Georgia Institute of Technology

ILLINOIS

Suad Alwan

Chicago State University

Lori Cook

DePaul University

Matt Liontine

University of Illinois-Chicago

Zafar Malik

Governors State University

INDIANA

Barbara Flynn

Indiana University

B.P. Lingeraj

Indiana University

Frank Pianki

Anderson University

Stan Stockton

Indiana University

Jerry Wei

University of Notre Dame

Jianghua Wu

Purdue University

Xin Zhai

Purdue University

IOWA

Debra Bishop

Drake University

Kevin Watson

Iowa State University

Lifang Wu University of Iowa

KANSAS

William Barnes
Emporia State University

George Heinrich

Wichita State University

Sue Helms

Wichita State University

Hugh Leach

Washburn University

M.J. Riley

Kansas State University

Teresita S. Salinas Washburn University

Avanti P. Sethi

Wichita State University

KENTUCKY

Wade Ferguson
Western Kentucky University

Kambiz Tabibzadeh Eastern Kentucky University

LOUISIANA

Roy Clinton University of Louisiana at Monroe

L. Wayne Shell (retired) *Nicholls State University*

MARYLAND

Eugene Hahn
Salisbury University
Samuel Y. Smith, Jr.
University of Baltimore

MASSACHUSETTS

Peter Ittig

University of Massachusetts

Jean Pierre Kuilboer

University of Massachusetts-

Boston

Dave Lewis

University of Massachusetts-Lowell

Mike Maggard (retired) Northeastern University

Peter Rourke

Wentworth Institute of Technology

Daniel Shimshak

University of Massachusetts-Boston

Ernest Silver Curry College

MICHIGAN

Darlene Burk

Western Michigan University

Sima Fortsch

University of Michigan-Flint

Damodar Golhar

Western Michigan University

Dana Johnson

Michigan Technological University

Doug Moodie

Michigan Technological University

MINNESOTA

Rick Carlson

Metropolitan State University

John Nicolay

University of Minnesota

Michael Pesch

St. Cloud State University

Manus Rungtusanatham *University of Minnesota*

Kingshuk Sinha

University of Minnesota

Peter Southard

University of St. Thomas

MISSOURI

Shahid Ali

Rockhurst University

Stephen Allen

Truman State University

Sema Alptekin

University of Missouri-Rolla

Gregory L. Bier

University of Missouri-Columbia

James Campbell

University of Missouri-St. Louis

Wooseung Jang

University of Missouri-Columbia

Mary Marrs

University of Missouri-Columbia

A. Lawrence Summers *University of Missouri*

NEBRASKA

Zialu Hug

University of Nebraska-Omaha

NEVADA

Joel D. Wisner

University of Nevada, Las Vegas

NEW HAMPSHIRE

Dan Bouchard

Granite State College

NEW JERSEY

Daniel Ball

Monmouth University

Leon Bazil

Stevens Institute of

Technology

Mark Berenson

Montclair State University

Grace Greenberg

Rider University

Joao Neves

The College of New Jersey

Leonard Presby

William Paterson University

Faye Zhu

Rowan University

NEW MEXICO

William Kime

University of New Mexico

NEW YORK

Michael Adams

SUNY Old Westbury

Theodore Boreki

Hofstra University

John Drabouski

DeVry University

Richard E. Dulski

Daemen College

Jonatan Jelen

Baruch College

Beate Klingenberg

Marist College

Purushottam Meena

New York Institute of

Technology

Donna Mosier

SUNY Potsdam

Elizabeth Perry

SUNY Binghamton

William Reisel

St. John's University

Abraham Seidmann

University of Rochester

Kaushik Sengupta

Hofstra University

Girish Shambu

Canisius College

Rajendra Tibrewala New York Institute of

Technology